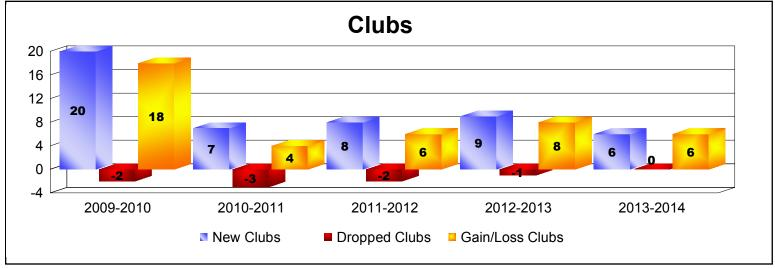
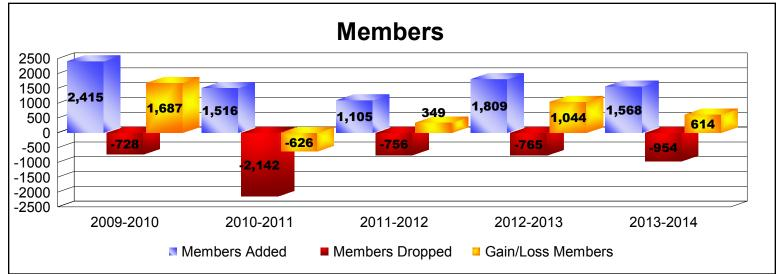
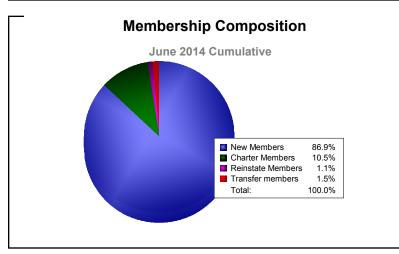
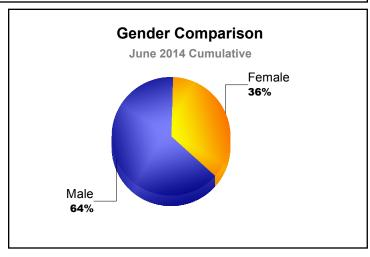
District 324A1 As of June 2014 Cumulative

Year	New Clubs	Dropped Clubs	Gain/ Loss Clubs	New Members	Charter Members	Reinstate Members	Transfer Members	Total Member Added	Total Members Dropped	Gain/ Loss Members
2009-2010	20	-2	18	1643	721	38	13	2415	-728	1687
2010-2011	7	-3	4	1169	276	28	43	1516	-2142	-626
2011-2012	8	-2	6	822	229	34	20	1105	-756	349
2012-2013	9	-1	8	1485	251	67	6	1809	-765	1044
2013-2014	6	0	6	1362	165	18	23	1568	-954	614
Average	10	-2	8	1296	328	37	21	1683	-1069	614









MBR0065 Page 1 of 1 9/2/2014 12:30:31PM